

pulpo

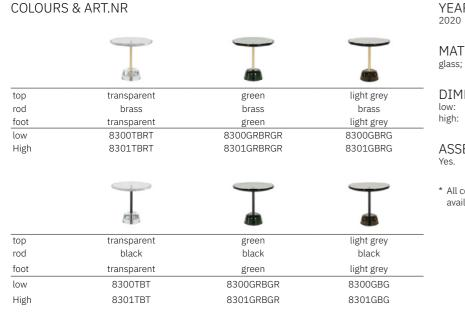
TABLE. DANCE. PARTY.

Sebastian Herkner's distinctively tall, skinny side table series pina is inspired by the abstract turns and twists of the famous Pina Bausch dance theatre. The basic figurine with base, rod and top shines in different combinations of transparent, green and light grey.



PRODUCT CHARACTERISTICS

The pina is a masterwork of traditional craftsmanship. Each table is handmade and has characteristic features such as irregularities in glass thickness, colour variations, small bubbles or bumps in the glass.



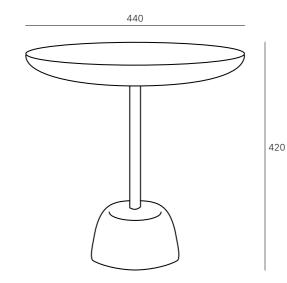
YEAR OF DESIGN

MATERIAL glass; brass and steel

DIMENSIONS (mm) Ø 440 × 420 H Ø 340 × 520 H

ASSEMBLY REQUIRED

* All color combinations available on request.



PINA LOW TABLE Ø 440 × 420 H

CARE INSTRUCTIONS

Regular cleaning and maintenance is important in order to keep your pulpo product looking its best and to prolong its life. Always remove any kind of dirt as soon as possible. We recommend that you first test a small, invisible area to ensure that no colour change or damage arises to the product. Do not use materials for maintenance that contain abrasive agents or are basic, acid or organic.

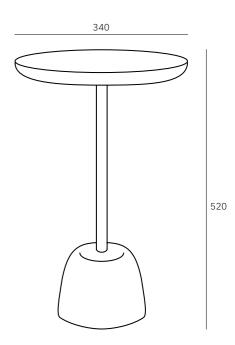
METAL CLEANING

BRASS; STEEL POWDER COATED For dusting and light cleaning of the base, use a soft and dry cloth. For further cleaning, gently wipe the surface with a soft cloth wrung in clean water and a neutral detergent or soap flakes of good quality. Dry immediately afterwards with a soft, dry and clean cloth. For the best maintenance of the product, care for it regularly, protect it against direct sunlight and heat, and try to keep it away from moisture, grease, and other dirt. Furthermore, protect the surfaces against sharp objects and other that might scratch.

pulpoproducts.com

PRODUCT DATASHEET

pulpo



PINA HIGH TABLE Ø 340 × 520 H

GLASS CLEANING

For dusting and light cleaning of glass use a soft, dry cloth. For further cleaning gently wipe the surface with a soft cloth wrung in clean water and a non-abrasive commercial glass cleaner. Dry immediately afterwards with a soft, dry and clean cloth. Please note that bubbles, streaks and other variations in size and colour are part of the production process, and not defects of the design or production of handmade glass.